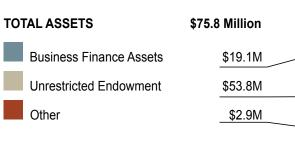

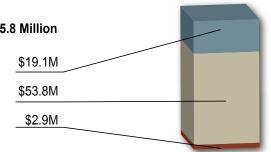
Financial Summary July 2012 - June 2013

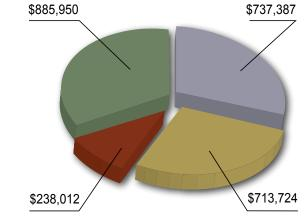
Sources of Funds	
Grants and Contributions	\$ 2,124,107
Business Finance Program Revenue	796,393
Investment Income	8,189,279
Other Income	129,582
	\$ 11,239,361
Uses of Funds	
Program Investments	\$ 2,575,073
Grants Awarded	1,474,819
Administration and	
Operations	467,277
Development	177,109
	\$ 4,694,278
Business Finance Activity	
Loans Originated in FY 2013	\$ 2,688,537
Loans Outstanding June 30, 2013	\$ 12,082,160



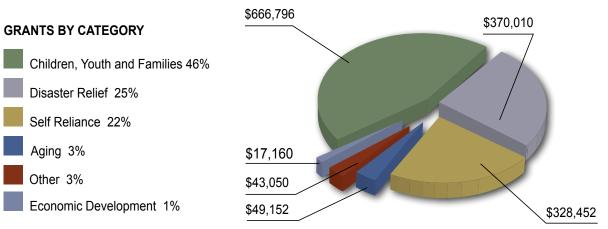












TOTAL \$1,474,619

Go to: www.northlandfdn.org/annual-report for the complete story.